Biodiversity in the alkaloids of Turkish *Papaver* species*

Günay Sariyar[‡]

University of Istanbul, Faculty of Pharmacy, Department of Pharmacognosy, 34452, Istanbul, Turkey

Abstract: There are about 35 *Papaver* species growing in Turkey, which are grouped into eight sections, namely Argemonidium, Carinata, Glauca, Miltantha, Oxytona, Papaver, Pilosa, and Rhoeadium.

As a result of our extensive work on the alkaloids of Turkish *Papaver* species the presence of several chemotypes has been shown. Among these chemotypes, medicinally important alkaloids such as noscapine (=narcotine), papaverine- and thebaine-containing samples have been found as new sources for the production of them.

The infraspecific variation encountered within the *Papaver* species has been demonstrated mainly in two sections of the genus, Miltantha and Oxytona. The alkaloids of seven species (*Papaver armeniacum*, *P. curviscapum*, *P. cylindricum*, *P. fugax*, *P. persicum*, *P. polychaetum*, and *P. triniifolium*) of the section Miltantha have been studied, and the existence of chemical strains has been shown mainly in *P. fugax*, *P. persicum*, and *P. triniifolium*.

Investigations on the species of the section Oxytona indicated that there is a relationship between the major alkaloid content and the chromosome numbers of the samples.

Isolation of new secoberbine-type alkaloids as well as promorphinane- and morphinane-types has revealed the biosynthetic relationship between the alkaloids of Miltantha and Oxytona species. Chemical races are also known for species of *Papaver* within other sections of the genus.

P. lateritium of Turkish origin from section Pilosa yielded some secoberbine and protoberberine types, whereas *P. rhopalothece* of the section Rhoeadium contained narcotine as a major alkaloid. Isolation of spirobenzylisoquinoline type from *P. argemone* (sect. Argemonidium) was the first report of the occurrence of this type in the Papaveraceae.

INTRODUCTION

Species of the genus *Papaver* are grouped together on the basis of their morphological characteristics into ten sections namely, Argemonidium, Carinata, Glauca, Horrida, Meconella, Miltantha, Oxytona, Papaver, Pilosa, and Rhoeadium [1–4]. With the exception of Horrida and Scapiflorae about 35 *Papaver* species exist in Turkey, that belong to eight sections.

Opium poppy, *P. somniferum* from section *Papaver*, has been cultivated since the Hittites in Turkey, and the production of opium, a latex obtained by incising the unripe capsules of the plant has been known for more than 2000 years. Isolation of medicinally important alkaloids, morphine, codeine, papaverine, and narcotine (=noscapine) has been of considerable interest in the alkaloids of opium.

^{*}Lecture presented at the 3rd IUPAC International Conference on Biodiversity (ICOB-3), Antalya, Turkey, 3–8 November 2001. Other presentations are presented in this issue, pp. 511–584.

[‡]E-mail:gsariyar@superonline.com

G. SARIYAR

The illicit use of opium and its major alkaloid morphine as a drug of abuse led the Turkish government to ban the cultivation of *P. somniferum* in 1972. But increasing demand for morphine in the pharmaceutical industry was reconsidered by our government to start the cultivation again. Today, the plant is cultivated to obtain capsules for the production of morphine and its derivatives in the alkaloid factory located at Bolvadin in Central Turkey. The demand for codeine is much bigger than morphine, and this alkaloid has largely been prepared from codeine by methylization.

The increasing abuse of opiates has stimulated the search for raw materials other than *P. somniferum* which would meet the requirements of the pharmaceutical industry. Thus, plants containing nonaddictive thebaine as principal alkaloid could be used for the manufacture of codeine.

When the Turkish government banned the cultivation of *P. somniferum* in 1972, we decided to investigate the alkaloids of *Papaver* species growing wild in Turkey to find alternative sources for the medicinally important alkaloids as well as to evaluate the alkaloid contents of Turkish *Papaver* species. The location of the specimen collected in Turkey are shown in Figs. 1–4.

REVIEW

Alkaloids from section Oxytona

In Flora of Turkey, Cullen reported the existence of the following four species within the section [3].

P. bracteatum Lindl.*P. lasiothrix* Fedde*P. orientale* L.*P. paucifoliatum* (Trautv.) Fedde

Revision of section Oxytona by Goldblatt resulted in the recognition of three species [5]. In this review, it was reported that each species could be characterized morphologically (e.g., by petal coloring and markings and by capsule shape). Furthermore, the three species were distinguished by cytological and chemical techniques:

- a) *P. bracteatum*, 2n = 14, major alkaloid thebaine **7b**
- b) *P. orientale*, 2n = 28, major alkaloid oripavine **7a**
- c) *P. pseudo-orientale*, 2n = 42, major alkaloid, isothebaine **5**c

In this review, although the specimens from the locations where *P. bracteatum* and *P. lasiothrix* grow have not been obtained and the field observations have not been made, these samples have been accepted as synonyms of *P. pseudo-orientale*. *P. paucifoliatum* is treated as a synonym of *P. orientale* in this review.

Many specimens from this section were investigated, and the results were published [6–12]. Some confusing results have led us to extend the investigation on this section with careful field observation. Tables 1 and 2 summarize the type of the alkaloids obtained from 18 samples of *P. pseudo-orientale* and 5 samples of *P. orientale*. The samples of *P. pseudo-orientale* (P4–P16) having a chromosome number of 2n = 42 and containing aporphine 5 type, isothebaine 5c as the major alkaloid should be considered as pure species. Three samples (P1, P3, and P17) have been found to contain either promorphinane 6 type, salutaridine 6d and secoberbine 8 type, macrantaline 8a or salutaridine 6d and morphinane 7 type, thebaine 7a as the major alkaloids and have a chromosome number of 2n = 14. As a result of field observations, these samples may better be treated as varieties of *P. bracteatum* having two chemical strains.

Two samples of *P. pseudo-orientale* from Northeastern Turkey (P2 and P18) contain either salutaridine **6d** and mecambridine **9d** (protoberberine **9** type) or salutaridine **6d** and papaveroxine **8e** (secoberberine **8** type). The chromosome number of P2 was determined as 2n = 28. This sample has spreading hairs on the peduncle and was previously identified as *P. lasiothrix* by Cullen. The field observations suggest that both samples could be intermediates between *P. bracteatum* and *P. pseudo-orientale*.

Species		Major alkaloid	Diploid chromosome number (2n)	Locality
P. bracteatum*	P3	salutaridine, thebaine	14	B7 TUNCELİ
"	P1	salutaridine, thebaine	14	B5 NİĞDE
P. lasiothrix**	P2	mecambridine, salutaridine	28	A7 GÜMÜŞHANE
P. orientale	01	oripavine		A9 KARS
	02	oripavine		A9 KARS
	03	mecambridine		A8 ERZURUM
	04	oripavine	28	B9 AĞRI
	05	oripavine		A9 KARS
P. pseudo-orientale	P4	isothebaine, mecambridine, orientalidine		A7 GÜMÜŞHANE
"	P5	isothebaine, mecambridine, orientalidine		A8 ERZURUM
"	P6	isothebaine, mecambridine, orientalidine		A9 KARS
"	P7	isothebaine, mecambridine, orientalidine		A9 KARS
"	P8	isothebaine, mecambridine, orientalidine		A9 KARS
"	Р9	isothebaine, mecambridine, orientalidine		A9 KARS
"	P10	isothebaine, mecambridine	42	A9 KARS
"	P11	isothebaine, mecambridine		B9 AĞRI
"	P12	isothebaine, mecambridine		A9 AĞRI
"	P13	isothebaine, mecambridine	42	A9 KARS
"	P14	isothebaine, mecambridine	42	B9 VAN
"	P15	isothebaine, mecambridine		B9 VAN
"	P16	isothebaine	42	C10 HAKKARİ
"	P17**	salutaridine, macranthaline***, macrantaldehyde***	14	B7 SİVAS
"	P18	salutaridine, papaveroxine***		A7 GİRESUN

Table 1 Major alkaloids from *Papaver* species of the section Oxytona in Turkey.

* P. pseudo-orientale, Goldblatt 1974.

**This species may better be treated as a variety of *P. bracteatum* or of *P. orientale*.

*** Novel alkaloids

Table 2	Types of	alkaloids	in the	section	Oxytona.

	P. bracteatum	P. lasiothrix	P. orientale	P. pseudo-orientale
Simple isoquinoline 1				
Cotarnine 1a				+
Cotarnoline 1b				+
Proaporphine 4				
Orientalinone				+
Aporphine 5				
Bracteoline				+
Isothebaine 5c	+		+	+
Promorphinane 6				
Salutadimerine* 6e		+		+

(continues on next page)

Table 2 (Continued)

	P. bracteatum	P. lasiothrix	P. orientale	P. pseudo-orientale
Salutaridine 6d	+	+	+	+
Salutaridine-N-oxide*	+	+		
Norsalutaridine		+		
Morphinane 7				
Oripavine 7a	+		+	
Neopine	+			
Thebaine 7b	+	+	+	
Thebaine-N-oxide	+	+		
Secoberbine 8				
Macrantaline* 8a				+
Macrantaldehyde* 8b				+
Macrantoridine* 8c				+
Narcotindiol* 8g				+
Papaveroxine* 8e				+
Papaveroxinoline* 8d				+
Papaveroxidine* 8f				+
Protoberberine 9				
Mecambridine 9d		+	+	+
Orientalidine 9e		+	+	+
<i>N</i> -methopapaverberbine* 9c				
Phthalideisoquinoline 11				
Narcotine 11b				+
Narcotinhemiacetale* 11a				+
Narcotolinol* 11c				+
Rhoeadine 13				
Alpinigenine			+	+
Alpinine				+

*Novel alkaloids

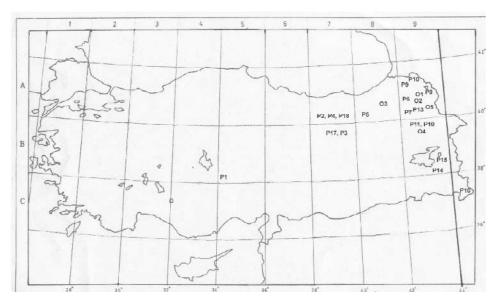


Fig. 1 Distribution of Papaver pseudo-orientale (P1–P18) and Papaver orientale (O1–O5).

Four samples of *P. orientale* (01, 02, 04, and 05) yielded oripavine **7a**, whereas one sample (03) was found to contain mecambridine **9d** as the major alkaloid. The chromosome number of 01 and 02 was determined as 2n = 28. Although the chromosome number of 03 has not been reported, there was no difference between 03 and other samples of *P. orientale* morphologically. Hence, we accept 03 as a chemical strain of *P. orientale*.

Alkaloids of *P. paucifoliatum* of Turkish origin accepted as a synonym of *P. orientale* by Goldblatt have not been investigated yet.

Alkaloids from section Miltantha

According to Cullen, the following species exist in Turkey [3].

P. acrochaetum Bornm.
P. armeniacum (L.) DC.
P. curviscapum Nabelek
P. cylindricum Cullen
P. fugax Poir.
P. persicum Lindl. (syn.: P. tauricola. Boiss.)
P. polychaetum Schott & Kotschy
P. triniifolium Boiss.

With the exception of *P. acrochaetum*, the alkaloids of seven species have extensively been investigated [10,12–20]. Tables 3 and 4 summarize the alkaloid content of the species with their types.

Two samples of *P. armeniacum* (Al and A2) were investigated and found to contain either rhoeadine **13** or proaporphine **4** –aporphine **5** –benzylisoquinoline **2** types as the major alkaloid that indicated the presence of two chemotypes.

Species		Major alkaloid	Locality
P. armeniacum	A1	oreodine, rhoeadine	C9 HAKKARİ
"	A2	floripavidine, mecambrine, papaverine	B9 VAN
P. cylindricum		narcotine, oripavine,	B9 VAN
		rhoeadine, thebaine	
"		narcotine	B9 AĞRI
P. curviscapum		berberine, protopine	C9 HAKKARİ
P. fugax	F1	theabine, narcotine	B8 BİNGÖL
"	F2	floripavidine, mecambrine	A8 GÜMÜŞHANE
"	F3	armepavine, oreodine, rhoeadine	A9 KARS
"	F4	floripavidine, salutaridine	A9 KARS
"	F5	narcotine, narcotinehemiacetale,	C9 HAKKARİ
		papaveroxine	
"	F6	oreodine, rhoeadine	C9 HAKKARİ
P. persicum*	P1	oreodine, oreogenine	B7 MALATYA
"	P2	glaucamine, glaudine	B5 KAYSERİ
"	P3	rhoeagenine	C5 ADANA
"	P4	mecambridine, salutaridine	B7 ERZİNCAN
"	P5	oreodine, rhoeadine	B7 SİVAS
"	P6	salutaridine, floripavidine	A8 GÜMÜŞHANE
"	P7	armepavine, floripavidine	C9 HAKKARİ
P. polychaetum	Ро	berberine	MERSİN

 Table 3 Major alkaloids from Papaver species of the section Miltantha in Turkey.

(continues on next page)

Species		Major alkaloid	Locality
P. triniifolium	T1	floripavidine, rhoeadine	B5 NİĞDE
"	T2	oreodine, rhoeadine, thebaine	B8 ERZURUM
"	Т3	mecambrine, narcotine, papaverine	B7 ERZİNCAN
"	T4	oreodine, thebaine	B7 ERZİNCAN
"	T5	mecambrine, oreodine, rhoeadine	B7 TUNCELİ
"	T6	oreodine, rhoeadine	B7 TUNCELİ
"	T7	oreodine	B7 MALATYA
"	Т8	oreogenine, rhoeagenine	B4 ANKARA

Table 3 (Continued)	
---------------------	--

*This species is previously treated as P. tauricola

 Table 4 Types of alkaloids in the section Miltantha.

	P. armeniacum	P. curviscapum	P. cylindricum	P. fugax	P. persicum	P. polychaetum	P. triniifolium
Benzylisoquinoline 2							
Armepavine 2a			+	+	+		
Crykonisine							+
Miltanthaline* 2b							+
Papaverine 2c	+		+				+
Isopavine 3							
Amurensinine 3a					+		
Proaporphine 4							
Mecambrine 4a	+			+	+		+
N-methylcrotonosine							+
Aporphine 5							
Floripavidine 5b	+		+	+	+		+
N-methylasimilobine	+		+	+	+		
Promorphinane 6							
Amurine							+
Salutaridine 6d			+	+	+		+
Morphinane 7							
Oripavine 7a			+				
Thebaine 7b			+	+			+
N-methylthebaine			+				
Secoberbine 8							
Papaveroxine 8e				+			
Protoberberine (with							
Tetrahydroproto-							
berberine) 9							
Berberine 9a		+				+	
Cheilantifoline			+				+
Isocorypalmine							+
N-methylsinactine							+
Sinanctine					+		+
Scoulerine			+		+		
Protopine 10							
Allocryptopine 10b		+					
l-Methoxy-		+					
allocryptopine* 10c							
l-Methoxy-13-oxo-		+					
allocryptopine							
Protopine 10a		+					
Phthalideisoquinoline	11						

(continues on next page)

	P. armeniacum	P. curviscapum	P. cylindricum	P. fugax	P. persicum	P. polychaetum	P. triniifolium
Narceine							+
Narcotine 11b	+		+	+			+
Narcotinhemiacetale* 11	la			+			
N-Methylnarcotine* 11d	l		+				
Rhoeadine 13							
Epiglaudine					+		
Glaucamine 13e					+		
Glaudine					+		
Oreodine 13b	+			+	+		+
Oreogenine 13d					+		+
O-Ethylrhoeagenine							+
O-Ethyloreogenine							+
O-Ethyltriniifoline							+
Rhoeadine 13a	+		+	+	+		+
Rhoeagenine 13c					+		+
Triniifoline* 13f							+

Table 4 (Continued)

*Novel alkaloids

The samples of *P. fugax* (F1–F6) and *P. persicum* (P1–P7) have been found to contain either proaporphine 4-aporphine 5, proaporhine 4-aporphine 5- benzylisoquinoline 2, aporphine 5, benzyltetrahydroisoquinoline 2-aporphine 5, proaporphine 4-promorphinane 6, aporphine 5-promorphinane 6, secoberbine 8 phthalideisoquinoline 11, benzyl-tetrahydroisoquinoline 2-rhoeadine 13, or rhoeadine 13 types as the major alkaloids. As a result, *P. fugax* and *P. persicum* of Turkish origin have been shown to exist in six and four different chemical strains, respectively.

The alkaloids of *P. trinifolium*, an endemic species of the section have been isolated from eight samples (T1-T8). Five different chemical strains have been found in this species containing either aporphine 5-rhoeadine 13, aporphine 5-phthalideisoquinoline 14-benzlisoquinoline 2, proaporphine 4-rhoeadine 13, rhoeadine 13-morphinane 7, or rhoeadine 13 types.

Distribution of this species extends from Central to East Turkey (Fig. 2).

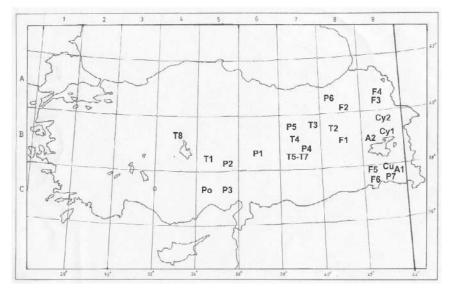


Fig. 2 Distribution of *P. armeniacum* (A1–A2), *P. curviscapum* (Cu), *P. cylindricum* (Cy), *P. fugax* (F1–F6), *P. persicum* (P1–P7), *P. polychaetum* (Po), *P. triniifolium* (T1–T8).

Two samples of *P. cylindricum* contained morphinane **7** (oripavine **7a**) together with phthalideisoquinoline **11** (narcotine **11b**) and rhoeadine **13** (rhoeadine **13a**) types.

The remaining two species of the section Miltantha, *P. polychaetum* and *P. curviscapum*, both yielded berberine **9a** as the major alkaloid. They also have morphologically similarities being subscapose plants bearing solitary flowers on long peduncles.

The existence of secoberbine 8 type (papaveroxine 8e) has been reported from Miltantha section for the first time.

The presence of promorphinane 6, morphinane 7, phthalideisoquinoline 11, and secoberbine 8 types as the major alkaloid in section Miltantha indicates the close relationship between Oxytona and Miltantha.

Chromosome numbers of some species have been determined, however, there was no relationship between the chromosome number and the major alkaloid content in section Miltantha.

The results of our recent investigations on sections Miltantha and Oxytona are the contributions to the review article published by J. D. Phillipson, who indicated the infraspecific variations in two sections of the genus *Papaver* [20].

Alkaloids from section Pilosa

Section Pilosa contains five species that are endemic to Turkey [3].

- P. apokrinomenon Fedde
- P. lateritium Koch
- P. pilosum Sibth. & Sm.
- P. spicatum Boiss. & Bal.
- P. strictum Boiss. & Bal.

Of these species, *P. lateritium* is in a different subgroup than the other four species having different morphological characters and different type of major alkaloids. The alkaloids of this section were investigated in detail [21–23] and the results have been summarized in Tables 5 and 6. The species in this section have no chemotypes. The new alkaloids of promorphinane **6** type (amurinine **6b** and epia-murinine **6c**) alkaloids have been found in this section.

Table 5 Major alkaloids from *Papaver* species of the section Pilosa in Turkey.

Species	Major alkaloid	Diploid chromosome number (2n)	Locality
P. apokrinomenon	amurine, roemerine, <i>n</i> -methyllaurotetanine		B4 KONYA
P. lateritium	protopine, rhoeadine, rhoeagenine	14	A8 RİZE
P. pilosum	amurine, glaucine, roemerine	28	A2 BURSA
P. spicatum var. luschanii	glaucine, roemerine		C3 ANTALYA
var. spicatum	glaucine, roemerine		C3 ANTALYA
P. strictum	amurine	14	B2 KÜTAHYA

Table 6 Types of alkaloids in the section Pilosa.

	P. apokrinomenon	P. lateritium	P. pilosum	P. spicatum	P. strictum
Aporphine 5 Dehydroglaucine Dehydroroemerine	+ +		++++	++++	+ +

(continues on next page)

Table 6 (Continued)

	P. apokrinomenon	P. lateritium	P. pilosum	P. spicatum	P. strictum
Glaucine 5 f	+		+	+	+
N-methylglaucine					+
<i>N</i> -methyllaurotetanin 5 g	+				+
N-methylroemerine					+
Roemerine 5a	+		+	+	+
Promorphinane 6					
Amurine 6a			+	+	+
Amurinine* 6b			+	+	+
Dihydronudaurine			+	+	+
Epiamurinine* 6c			+	+	+
Secoberbine 8					
Macranthaline 8a		+			
Protoberberine 9					
Mecambridine 9d		+			
N-Methyltetrahydropalmatine		+			
Protopine 10					
Protopine 10a		+			
Cryptopine		+			
Rhoeadine 13					
Rhoeadine 13a		+			
Rhoeagenine		+			

*New alkaloids

The existence of secoberbine ${\bf 8}$ alkaloid macranthaline ${\bf 8a}$ has been shown in this section for the first time.

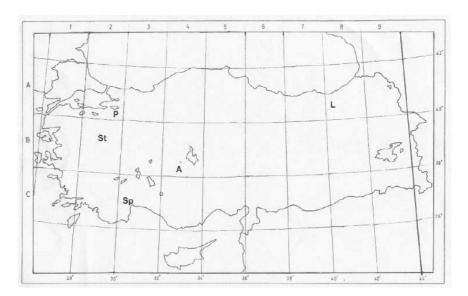


Fig. 3 Distribution of *P. apokrinomenon* (A), *P. lateritium* (L), *P. pilosum* (P), *P. spicatum* (Sp), and *P. strictum* (St).

Alkaloids from section Rhoeadium

According to Cullen and Kadereit, the following species exist in Turkey [3,24]:

Cullen 1965	Kadereit 1988
<i>P. arenarium</i> Bieb.	P. purpureamarginatum Kadereit
P. clavatum Boiss. & Hausskn. ex Boiss.	P. dubium L. ssp. dubium
	ssp. laevigatum (syn.: P. lacerum)
	ssp. lecoquii
P. commutatum Fisher & Meyer	P. arachnoideum Kadereit
P. dubium L.	<i>P. arenarium</i> M. Bieb
P. lacerum Popov	<i>P. commutatum</i> Fisher & C. Meyer ssp. <i>euxinum</i>
	Kadereit
P. postii Fedde	P. guerlekense Stapf. (syn.: P. rhopalothece)
P. rhoeas L.	P. stylatum Boiss. & Bal.
P. rhopalothece Stapf.	P. clavatum Boiss. & Hausskn. ex Boiss.
P. stylatum Boiss. & Bal.	P. rhoeas L.
P. syriacum Boiss.	

The alkaloids isolated from this section have been summarized in Table 7. Two major alkaloids aporphine 5 (isocorydine 5c) and phthalideisoquinoline 11 (narcotine 11b), types have been isolated from *P. guerlekense* (syn.: *P. rhopalothece*). The presence of narcotine as the major alkaloid in this species explains the traditional use of the plant as antitussive [25].

Table 7 Major alkaloids from Papaver species of the section Rhoeadium.

Species		Major alkaloid	Locality
P. commutatum ssp. euxinum	C1*	isocorydine	A6 ORDU
	$C2^*$	isocorydine	A4 ZONGULDAK
P. dubium ssp. dubium		berberine, thalifendine	A3 BOLU
ssp. laevigatum		berberine	A3 BOLU
ssp. <i>lecoqii</i>		allocrytopine, protopine	C1 MUĞLA
ssp. lecoqii P. lacerum ^{**}		roemerine	B5 KAYSERİ
P. rhoeas		rhoeadine	A6 ORDU
P. rhopalothece ^{***}		isocorydine, narcotine	C2 MUĞLA

^{*}Different minor alkaloids

** This species is treated as a subspecies, *P. dubium* ssp. *laevigatum* (Kadareit 1988)

****Synonym of *P. guerlekense*

 Table 8 Types of alkaloids isolated from Turkish Papaver species, section Rhoeadium.

	P. commutatum ssp. commutatum	P. dubium ssp. dubium	P. dubium ssp. laevigatum	P. lacerum	P. rhoeas	P. rhopalothece
Isopavine 3						
Amurensinine 3a	+					
Proaporphine 4						
Mecambrine 4a			+	+		
Pronuciferine				+		
Aporphine 5						
Corydine		+				
Isocorydine 5d	+	+			+	
					<i>(. . .</i>	(

(continues on next page)

	P. commutatum ssp. commutatum	P. dubium ssp. dubium	P. dubium ssp. laevigatum	P. lacerum	P. rhoeas	P. rhopalothece
N-Methylasimilobine				+		
Roemerine 5a		+	+		+	+
Rhopalotine* 5e						+
Protoberberine 9 (with tetrahydro- protoberberine)						
Berberine 9a		+			+	+
Cheilantifoline	+	Ŧ			+	+
Coptisine	Т				Ŧ	+
Sinactine					+	
Stylopine		+				
Tetrahydro pseudocoptisine		+				
Thalifendine 9b		+				
Protopine 10						
Allocryptopine 10b			+		+	
Couteropine						+
Cryptopine						+
Protopine 10a					+	+
Phthalideisoquino-						
line 11						
Narceine						+
Narcotine 11b						+
Rhoeadine and						
Papaverrubine 13						
Papaverrubine A	+					
Rhoeagenine 13c	+					
Rhoeadine 13a				+		

Table 8 (Continued)

* Novel alkaloids

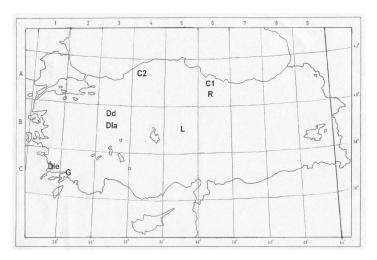


Fig. 4 Distribution of *P. commutatum* ssp. *euxinum* (C1–C2), *P. dubium* subsp. *dubium* (Dd), -ssp. *laevigatum* (Dla), -ssp. *lecoqii* (Dle), *P. lacerum* (L), *P. rhoeas* (R), *P. rhopalothece* (syn. *P. guerlekense*) (G).

Three subspecies of P. dubium, ssp. dubium, ssp. Laevigatum, and ssp. lecoqii have been found to contain different major alkaloids [26].

Alkaloids from sections Argemonidium and Carinatae

Cullen and Kadereit have reported the existence of the following species in the section Argemonidium in Turkey [3,28]. Section Carinatae is represented by only one species named as P. macrostomum Boiss. & Huet ex Boiss. The alkaloids isolated from sections Argemonidium and Carinatae are shown in Table 9.

Cullen 1965	Kadereit 1986
P. argemone L.	P. argemone L. ssp. davisii Kadereit
P. hybridum L.	ssp. minus (Boiv.) Kadereit
	ssp. nigrotinctum (Fedde) Kadereit
P. virchowii Aschers & Sin. ex Boiss.	P. hybridum L.

P. virchowii Aschers & Sin. ex Boiss.

 Table 9 Alkaloids from Papaver species of the sections Argemonidium and Carinatae.

Species	Major alkaloid	Locality
P. argemone P. macrostomum	protopine, fumariline, fumarophycine isocorydine, amurensine	A1 ÇANAKKALE A4 ZONGULDAK

Fumariline 12a and fumarophycine 12b (spirobenzylisoquinoline 12 type) isolated from P. argemone have been found for the first time in the Papaveraceae.

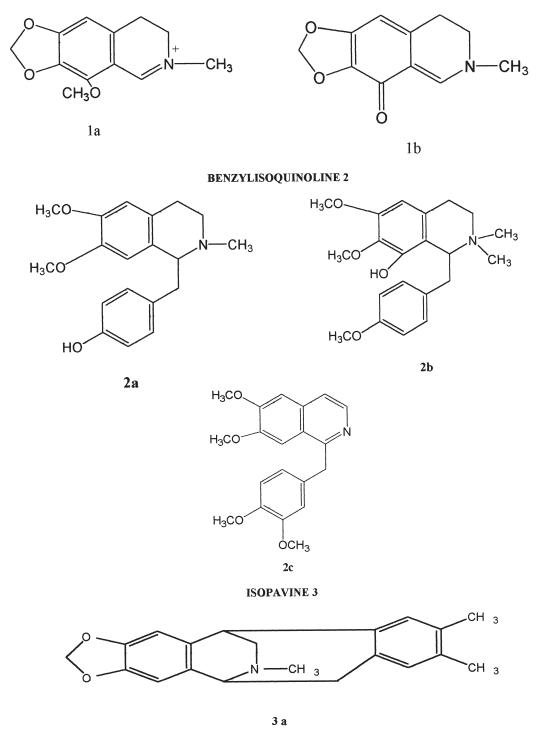
As a result of our investigations on Turkish Papaver species, the infraspecific variation has been demonstrated in Turkish sections Oxytona, Miltantha, and Rhoeadium. However, further investigations are necessary on some sections.

REFERENCES

- 1. F. Fedde. Das Pflanzenreich, A. Engler (Ed.), Part IV, No. 40, p. 288, Engelman, Leipzig (1910).
- 2. K. F. Gunther. Flora (Jena) 164, 393 (1975).
- 3. J. Cullen. In Flora of Turkey and the East Aegean Islands, P. H. Davis (Ed.), I, p. 213, University Press, Edinburgh (1995).
- 4. P. H. Davis, R. R. Mill, K. Tan. Flora of Turkey and the East Aegean Islands 10, p. 23 (1988).
- 5. P. Goldblatt. Annals of the Missouri Botanic Garden 61, 265 (1974).
- 6. G. Sariyar. J. Fac. Pharm. Istanbul 13, 171 (1977).
- 7. G. Sariyar and J. D. Phillipson. Phytochemistry 16, 2009 (1977).
- 8. G. Sariyar and T. Baytop. Planta Med. 38, 378 (1980).
- 9. J. D. Phillipson, A. Scutt, A. Baytop, N. Özhatay, G. Sariyar. Planta Med. 43, 261 (1981).
- 10. G. Sariyar and M. Shamma. Phytochemistry 25, 2403 (1986).
- 11. G. Sariyar and M. Shamma. J. Nat. Prod. 51, 802 (1988).
- 12. G. Sariyar, A. Freyer, H. Guinaudeau, M. Shamma. J. Nat. Prod. 53, 1302 (1990).
- 13. J. D. Phillipson, G. Sariyar, T. Baytop. Phytochemistry 12, 2431 (1973).
- 14. G. Sariyar and J. D. Phillipson. Phytochemistry 19, 2189 (1980).
- 15. G. Sariyar. Doğa Bilim Dergisi: Temel Bilim 7, 93 (1983).
- 16. G. Sariyar. Planta Med. 46, 1975 (1982).
- 17. G. Sariyar. Planta Med. 49, 43 (1983).
- 18. J. D. Phillipson, O. O. Thomas, A. I. Gray, G. Sariyar. Planta Med. 41, 105 (1981).
- 19. G. Sarıyar, T. Baytop, J. D. Phillipson. Planta Med. 55, 89 (1989).

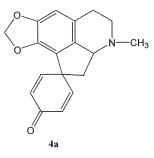
- 20. J. D. Phillipson. Planta Med. 48, 1687 (1983).
- 21. G. Sariyar and A. Öztekin. Plantes Med. Phytothér. 15, 160 (1980).
- 22. R. Hocquemiller, A. Öztekin, F. Roblot, M. Hutin, A. Cavé. J. Nat. Prod. 47, 342 (1984).
- 23. A. Öztekin, A. Baytop, M. Hutin, J. P. Foucher, R. Hocquemiller, A. Cavé. *Planta Med.*, **51**, 431 (1985).
- 24. J. W. A. Kadereit. Notes RBG Edinburgh 45, 225 (1988).
- 25. G. Sariyar and Y. N. Kalav. Planta Med. 56, 232 (1990).
- 26. A. Mat, G. Sariyar, Ç. Ünsal, A. Deliorman, M. Atay, N. Özhatay. Nat. Prod. Lett. 14, 205 (2000).
- 27. A. Sari and G. Sariyar. Planta Med. 63, 575 (1997).
- 28. J. W. A. Kadereit. Notes RBG, Edinburgh 44 (1), 29 (1986).

SIMPLE ISOQUINOLINE 1

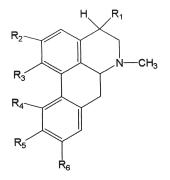


© 2002 IUPAC, Pure and Applied Chemistry 74, 557–574

PROPAPORPHINE 4



APORPHINE 5

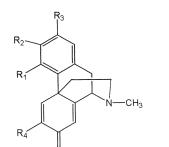


5

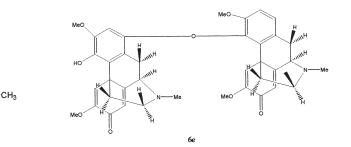
H₃CO

5a 5b 5c 5d 5e 5f	R ₁ H H H OH H	R ₂ O-CH O-Glu. OMe OMe OMe OMe	R ₃ H ₂ -O OMe OH OH OH OH	R₄ OH H OMe OMe OMe H	R ₅ H H OMe OMe OMe	R ₆ H H H OH OH
	0	01.1.0				0

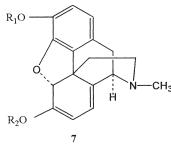
PROMORPHINANE 6




6a	\mathbf{R}_1	R ₂	R ₃	R₄
	H	O-C	H ₂ -O	OMe
6d	OH	OMe	H	OMe

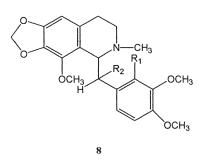






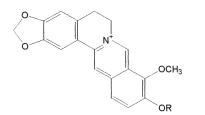


SECOBERBINE 8

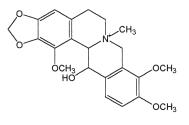


	\mathbf{R}_1	R_2
8a	CH ₂ OH	Н
8b	CHO	Н
8c	COOH	Η
8d	CH ₂ OH	OCOCH ₃
8e	CHO	OCOCH ₃
8f	COOH	OCOCH ₃
8g	CH_2OH	OH

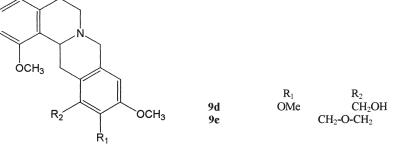
PROTOBERBERINE 9



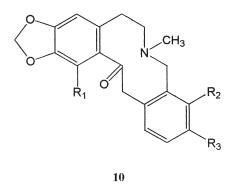
R 9a OCH₃ 9b H





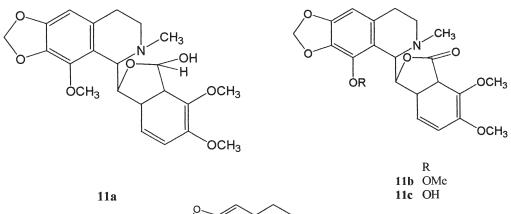


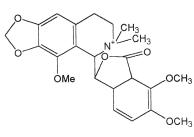
PROTOPINE 10



	$\mathbf{R}_{\mathbf{l}}$	R_2	R_3
10a	Η	O- CH	$I_2 O$
10b	Н	OMe	OMe
10c	OMe	OMe	OMe

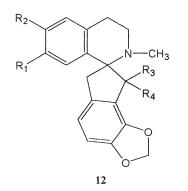
PHTHALIDEISOQUINOLINE 11





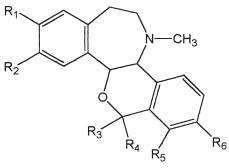
11d

SPIROBENZYLISOQUINOLINE 12



	R_1	R_2	R_3	R_4
12a	0-0	CH_2O		-O-
12b	OH	OMe	Η	OCOMe

RHOEADINES 13



13

	R_1	R_2	R_3	R_4	R_5	R_6
13a	O- C	H ₂ .O	Н	OMe	O- C	H ₂ .O
13b	OMe	OMe	Н	OMe	O- C	$H_2.O$
13c	O- C	H ₂ .O	Н	OH	O- C	H ₂ .O
13d	OMe	OMe	Н	OH	O- CH ₂ .O	
13e	OMe	OMe	OH	Н	O- CH ₂ .O	
13f	O- C	H ₂ .O	Н	OH	OMe	OMe